
## MONTHLY FINANCIALS

**AUGUST 2023** 

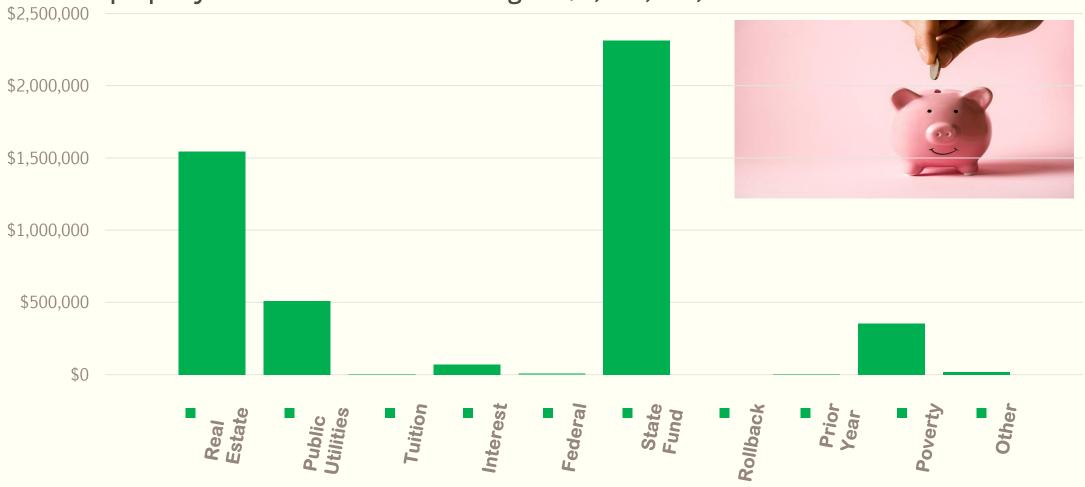
Kim Beckley, Treasurer



#### GENERAL FUND REVENUES

Fiscal Year 2024 (2 months) total revenues are slightly higher than budgeted: 21.2% (17%)

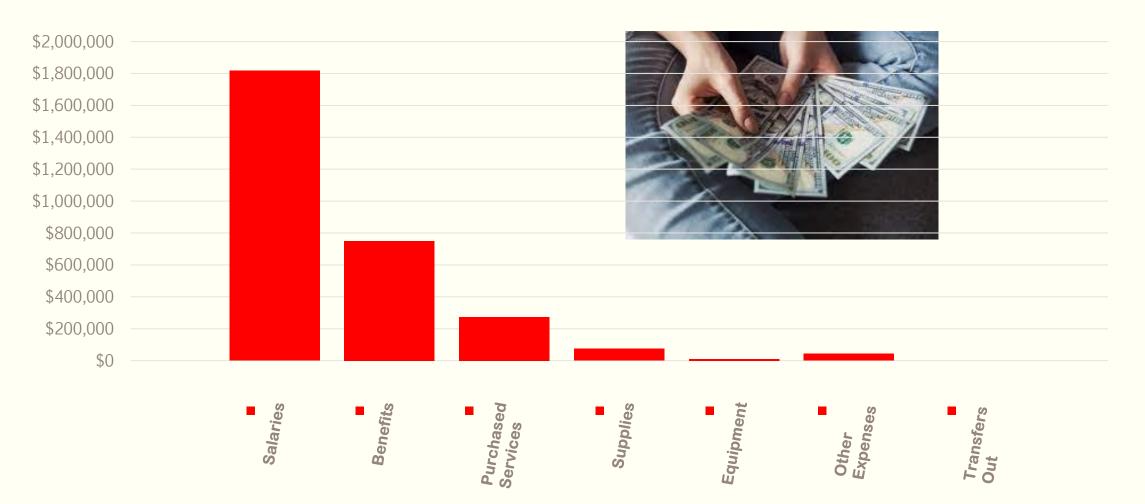
2<sup>nd</sup> half property taxes were received in August \$2,054,446; able to leave funds in Star Ohio




# GENERAL FUND EXPENDITURES

Fiscal Year 2024 (2 months) total expenditures are slightly lower than budgeted: 13.09% (17%)

86.4% of expenditures related to Salaries and Benefits



#### General Fund Fiscal Year 2024



Total Revenues \$4,817,554

Total Expenses \$2,972,366

August Surplus/Deficit \$1,706,498

FY24 Surplus/Deficit \$1,845,188

> True Days Cash 147.45 days

# ESSER Funds –August Activity

# ESSER II Expenditures:

**\$0.00** 

- Outstanding purchase order \$112,102.58
  - Roof at Intermediate School (partial)
- Balance in ESSER II \$0.00

# ESSER Funds – August Activity

#### **ESSER III Expenditures:**

- \$7,086.15 Supplies
  - MS Social Studies curriculum, HS ELA books
- \$218,925.75 Capital Outlays
  - Intermediate School masonry work, construction management fees, renovation projects
- Outstanding purchase orders \$1,654,501.08
  - Design/engineering services for entrances, Intermediate School roof (balance), chillers, project management for entrances, construction contract for entrances including change orders, CIS roof top unit, reading curriculum
- Balance in ESSER III \$421,884.17

## STATE/FEDERAL PROGRAMS

Program	August Expenditures (waiting for reimbursement)		
Early Childhood Education FY24	\$ 8,280.85		
ESSER III	\$226,011.90		
IDEA-B Special Education FY23	\$ 29,972.38		
IDEA-B Special Education FY24	\$ 17,374.07		
ARP IDEA-B Special Education FY23	\$ 160.61		
Title I Non-Comp, Supplemental FY24	\$ 76,746.72		
Title I FY23	\$ 10,289.57		
Title I FY24	\$ 33,796.83		

## STATE/FEDERAL PROGRAMS

Program	August Expenditures (waiting for reimbursement)		
Expanding Opportunities FY23	\$ 1,319.34		
Stronger Connections FY24	\$ 9,392.50		
Title II FY24	\$ 6,250.00		
Total reimbursement for August	\$419,594.77		
Total reimbursement still waiting to file for July	\$ 28,058.40		

# Fund Balances as of 8/31/2023

	General Fund (Fund 001)		\$ 9,174,703.20		
	Special Revenue Fund (all other funds)	\$	101,642.00		
	Debt Service Fund (Fund 002)	\$	27,477.24		
	Permanent Improvement (Fund 003)	\$	759,621.74		
	Capital Projects Fund (004 - Bond)		9,675.40		
	Enterprise Fund (Fund 006 & 009)	\$	(13,723.62)		
	Trust & Agency Fund (Fund 007 & 200)	\$	80,896.92		
Fund Balances		\$10,140,292.88			